

New psychoactive substances and drug policy challenges

Dr Meropi Tzanetakis

University of Essex, Department of Sociology & University of Vienna, Department of Political Science

CADAP Regional Conference on new psychoactive substances
6-7 February 2019, Evropa Hotel, Bishkek, Kyrgyzstan



New psychoactive substances (NPS)



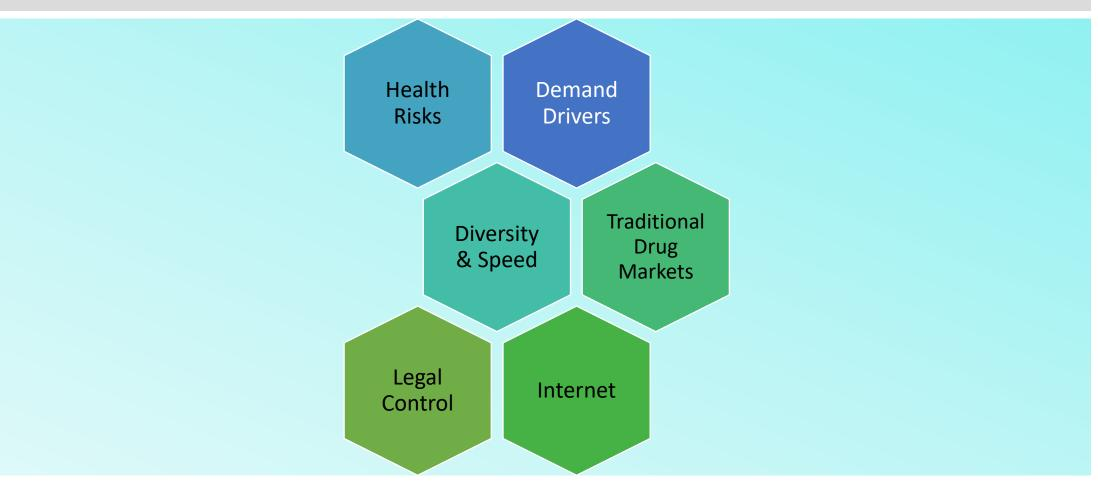


What is the situation of NPS in Europe?

- NPS are proliferating at an unprecedented rate
- Pose a significant risk to public health
- Challenge to international drug control system and to national systems
- Limited information available



Policy challenges of new psychoactive substances (NPS)





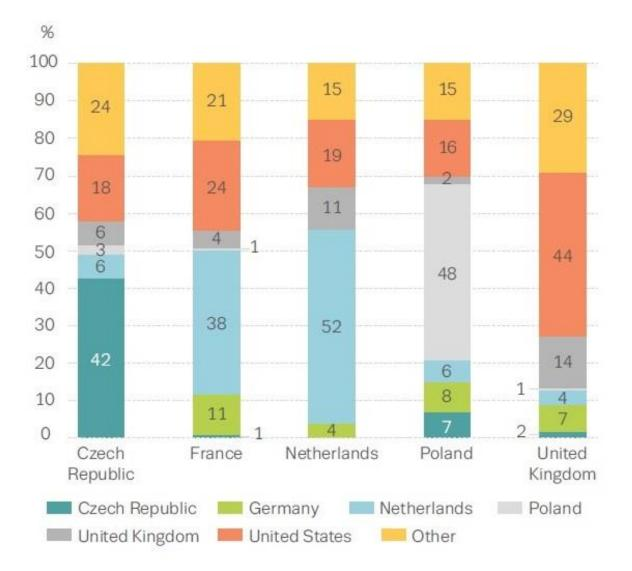
The Internet transforms drug markets

- Digital technologies: revolutionised ways of communication and social interaction
- Growth of online commerce platforms with global reach
- Selling and buying conventional and new drugs of any kind globally, 24 hours a day, 7 days a week without any face-to-face meeting
- High availability & easy accessibility
- More information available to users & exchange of information





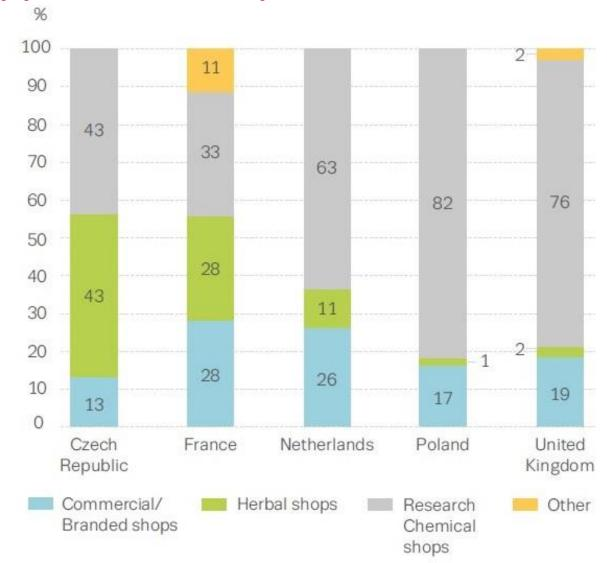
Distribution of NPS on the surface web



 584 online shops between November 2013 and May 2014



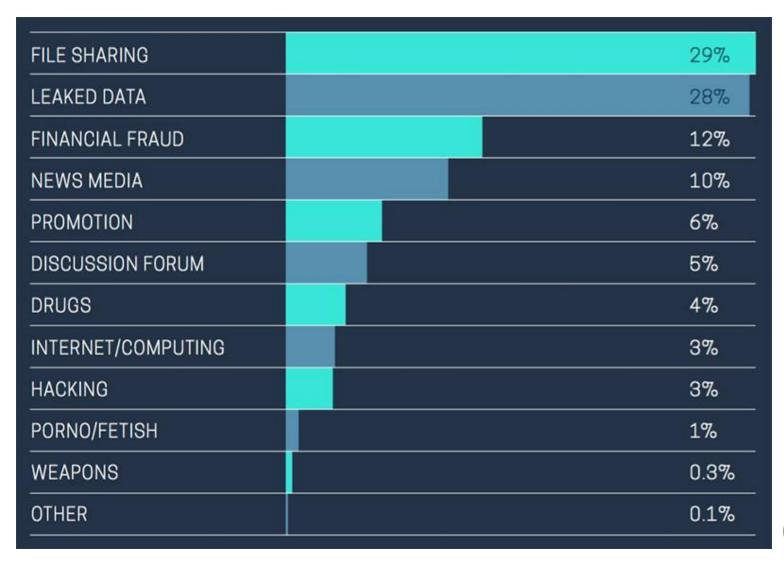
Types of shops on the surface web







Classification of darknet services





The beginning...Silk Road



messages 0 orders 0 account \$0.00

Search

Go

Shop by Category

Drugs 8,670

Cannabis 2,066

Dissociatives 165

Ecstasy 660

Opioids 591

Other 455

Precursors 50

Prescription 2,146

Psychedelics 981

Stimulants 1,102

Apparel 264

Art 127

Biotic materials 1

Books 861

Collectibles 5

Computer equipment 32

Custom Orders 68

Digital goods 509

Drug paraphernalia 305

Electronics 77

Frotica 540



1g MDMA 82%+ High Quality -Made in Germany-**B**1.30



50 gr. Crystal MDMA Rocks

\$23.33



Valium 10mg/ Diazepam (100 Pills) \$2.32



3g XxX AAA QUALITY WEED,AMAZING B0.98



Kamagra jelly (India), 1 week pack \$0.98



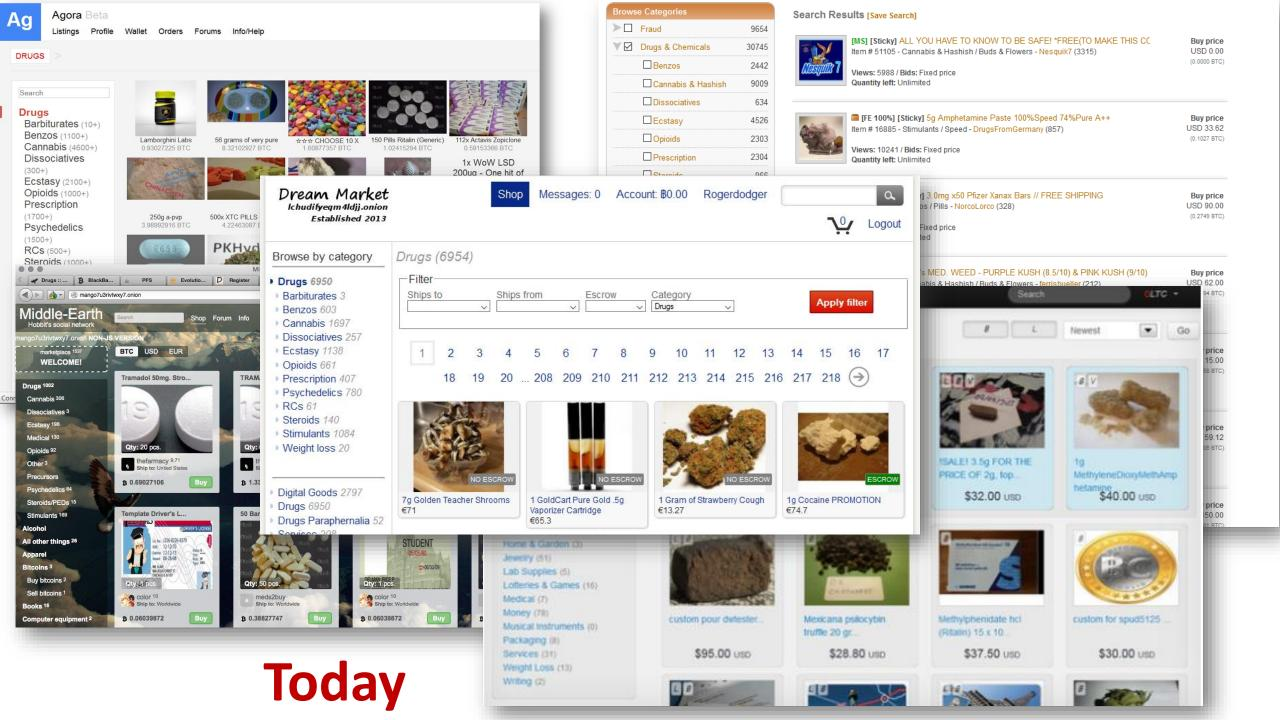


1 gram * Moroccan Hash * DUTCH QUALITY \$0.27



Citalopram 10x 20mg tal

₿0.10






What are cryptomarkets?

- Digital platforms
- Anonymizing software (e.g., TOR)
- Cryptocurrencies (e.g., Bitcoin)
- Delivery via postal services





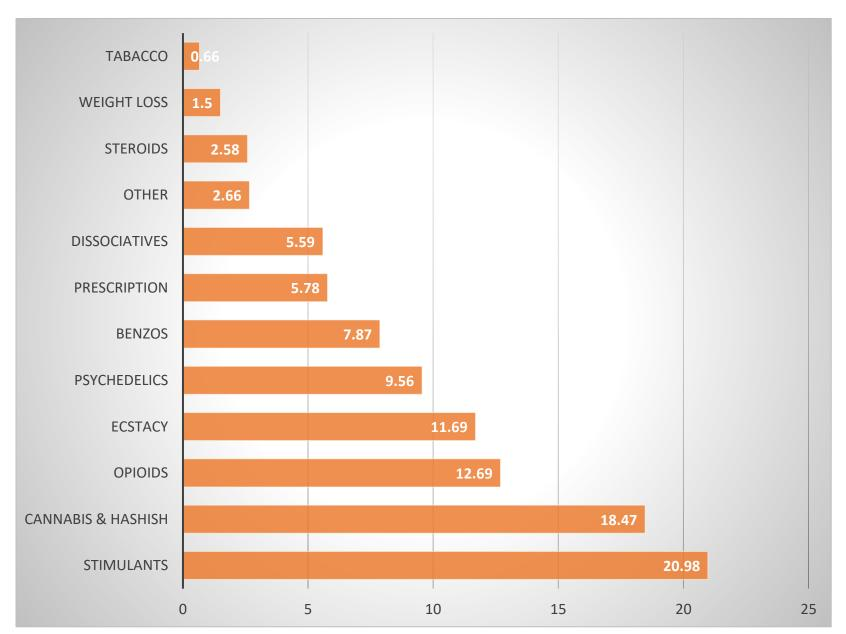








University of Essex Most popular drugs on cryptomarket AlphaBay

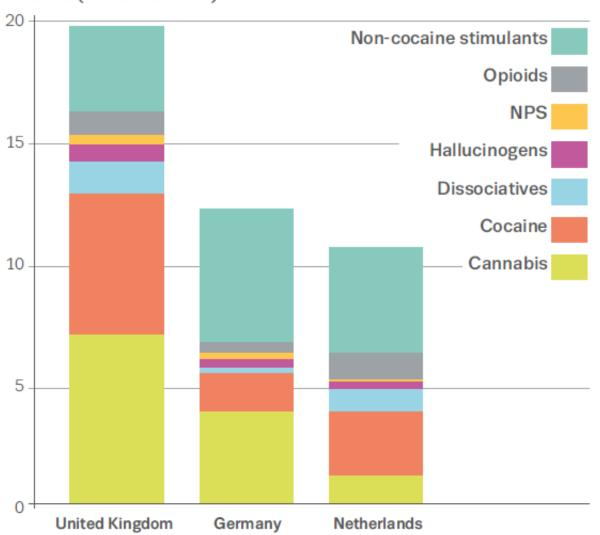


(Tzanetakis 2018)



Distribution of NPS on darknet drug markets





 NPS accounts for a small proportion of all drug trade on cryptomarkets.



What drives demand for NPS?



- Availability and legality, non-availability of traditional drugs
- Curiosity and sensation seeking, pleasure, self-exploration, coping, spiritual attainment
- Cognitive enhancement and habit (Soussan & Kjellgren, 2016; Van Hout & Hearne, 2015)
- Shift in motivations: ease of online access, perceived value for money and poor quality of available traditional illicit drugs (Global Drug Survey, 2016)
- Changing legislation → online markets for NPS → visibility and accessability changed → NPS as a more diverse phenomenon (Trautmann, 2016)



Related health risks for consumers?



- General trend towards highly potent substances
- Risk of severe poisoning to users
- Easily to conceal and smuggle
 Cross-border threat to health
- Synthetic opioids (esp. fentanils) and synthetic cannabinoids
- > Fentanyl family
- Sold as heroin, other illicit opioids, falsified medicines
- > Synthetic cannabinoids
- Popular among vulnerable groups: homeless and prisoners
- Increase in the number of deaths



Diversification of new substances and speed

- When one new psychoactive substance is identified and controlled \rightarrow generic scheduling or individual listing of NPS?

- Alternative manufacturing methods and precursors to circumvent controls
- Flexiblility of producers to legislation
- Interest in NPS declines after scheduling (Ledberg, 2015)



Links between NPS and traditional drug markets

- Comparative advantage of NPS in terms of low prices and quasi legal status
- Decreased availability and quality of traditional illicit drugs may drive demand for NPS
- Some NPS establish a market in their own right
- Some NPS mimick the psychoactive effects of traditional illicit drugs
- Once all substances are controlled and hold the same criminal sanctions → users may return to traditional controlled drug (EMCDDA & Europol, 2016)



Supply sided measures: legal control



- New laws prohibit unauthorised distribution of psychoactive substances
- Austria, Ireland, Romania, Portugal, Sweden & United Kingdom
- Trends in Europe: criminalisation of supply, no criminal sanctions for possession and personal use of NPS (EMCDDA, 2016)
- Controlling NPS leads to larger proportions of adulterations (van der Gouwe, 2017)





Supply sided measures: criminalisation

- Adverse consequences of creating an illegal market (Reuter & Pardo, 2016)
- Displacement from surface web to cryptomarkets and discreet presence on surface web (Wadsworth, 2016)
- Development of newer, more dangerous substances that circumvent newly designed prohibitions (Van Amsterdam et al., 2013)
- Criminalisation does deter some dealers/producers
- Prohibition leaves more risk-seeking and probably more violent group of entrepreneurs in the market (Reuter & Pardo, 2016)



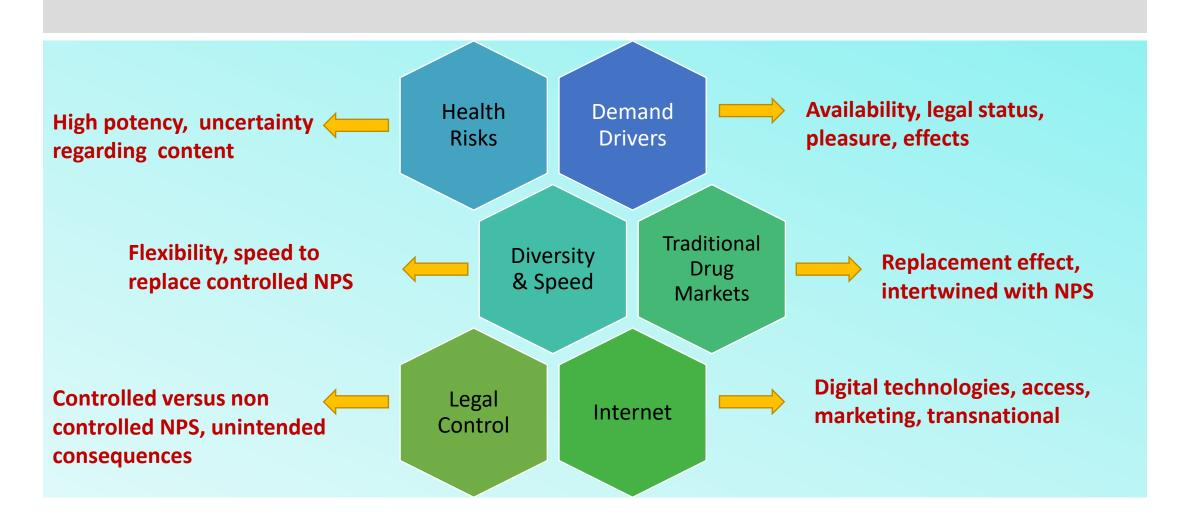
Supply sided measures: regulation



- Alternative regulation for low-risk NPS
- Allow restricted sale of regulated substances
- Restrictions on minimum age, points of sale, advertisement
- Criminal sanctions for non approves sale of NPS
- Producers required to producers clinically test the harm of their substance and to list all ingredients
- Balance demand for access to NPS and risk of likely harm to individuals & society



Conclusion: Policy challenges of NPS





Between street and screen Traditions and innovations in the drugs field



Dr Meropi Tzanetakis meropi.tzanetakis@univie.ac.at





Meropi Tzanetakis | Heino Stöver [Hrsg.]

Drogen, Darknet und Organisierte Kriminalität

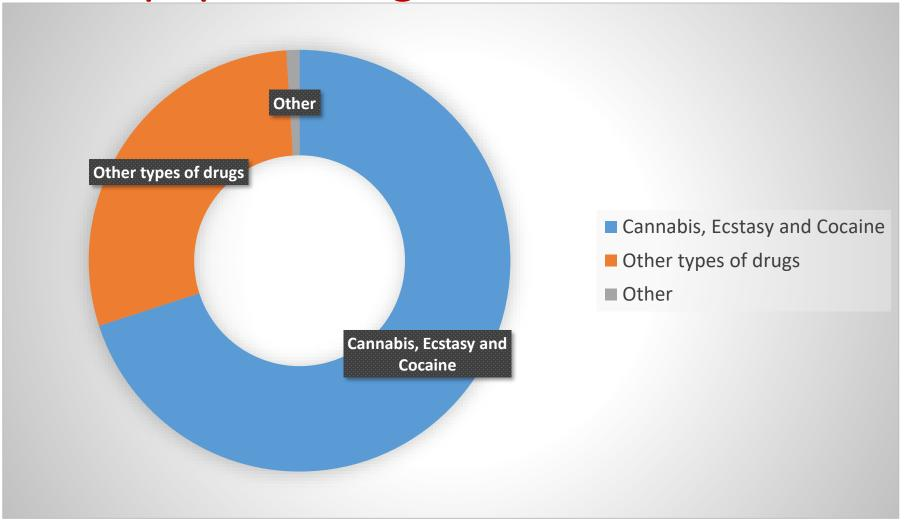
Herausforderungen für Politik, Justiz und Drogenhilfe



THE INTERNATIONAL JOURNAL OF POLICY



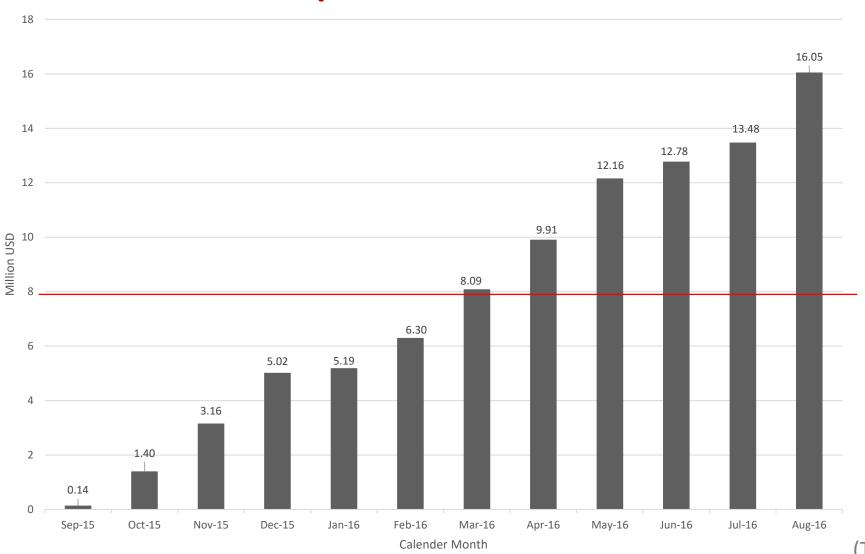
Most popular drugs on darknet markets



(Soska & Christin 2015; Barratt et al. 2016; Van Buskirk et al. 2016; Tzanetakis 2018)

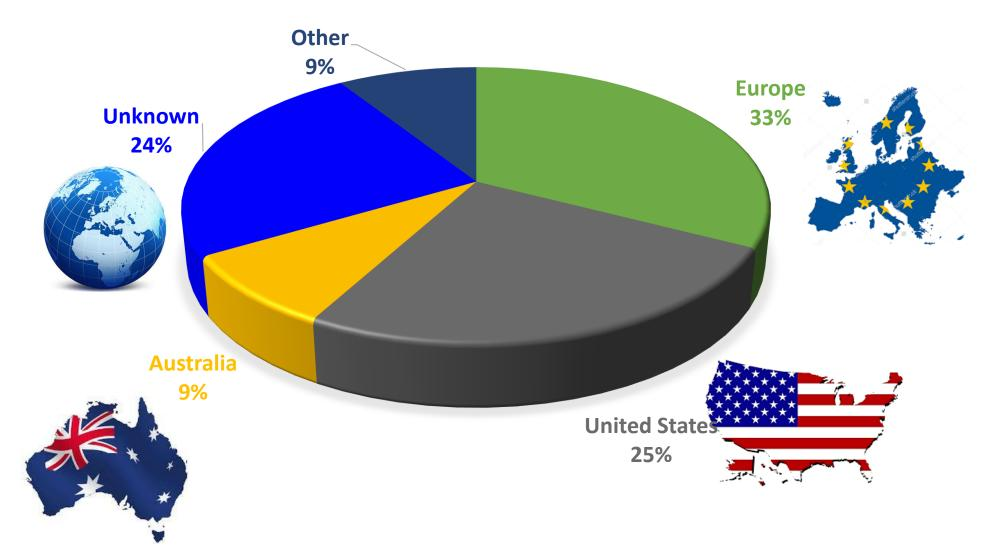


Development of revenues



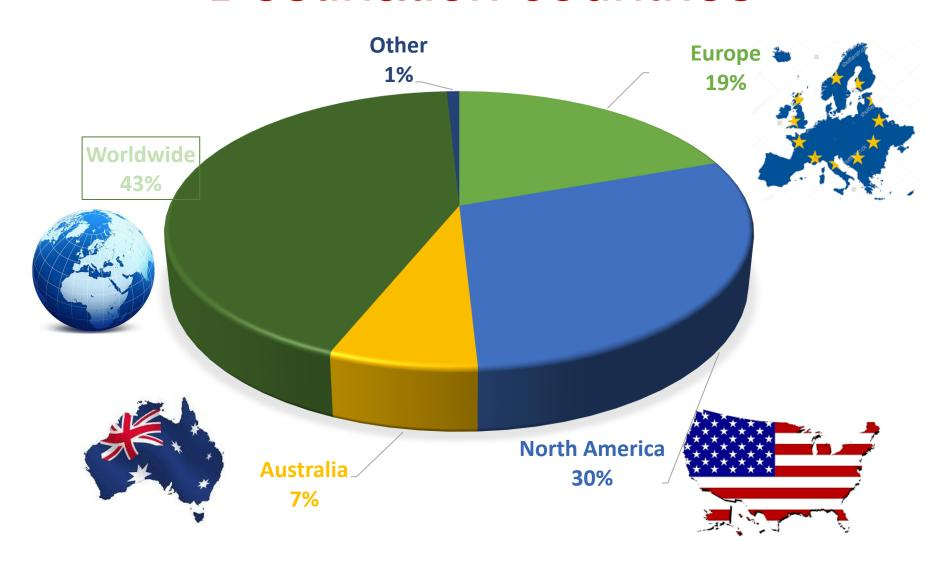


Countries of origin of sellers





Destination countries





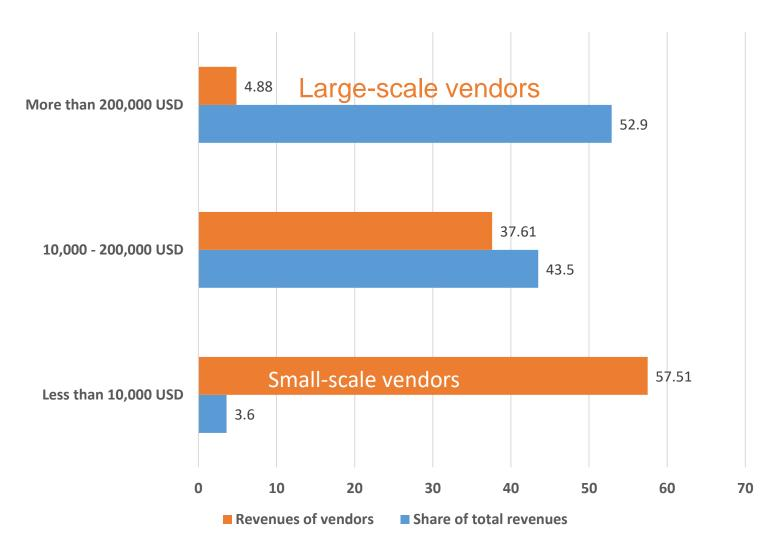
Countries of origin of sellers

Countries	Share in percentage
1. United States	25.30
2. United Kingdom	9.26
3. Australia	8.47
4. Netherlands	8.37
5. Germany	7.17
6. Canada	4.38
7. France	2.29
8. Spain	1.69
9. China	1.69
10. New Zealand	0.70

(Tzanetakis 2018)



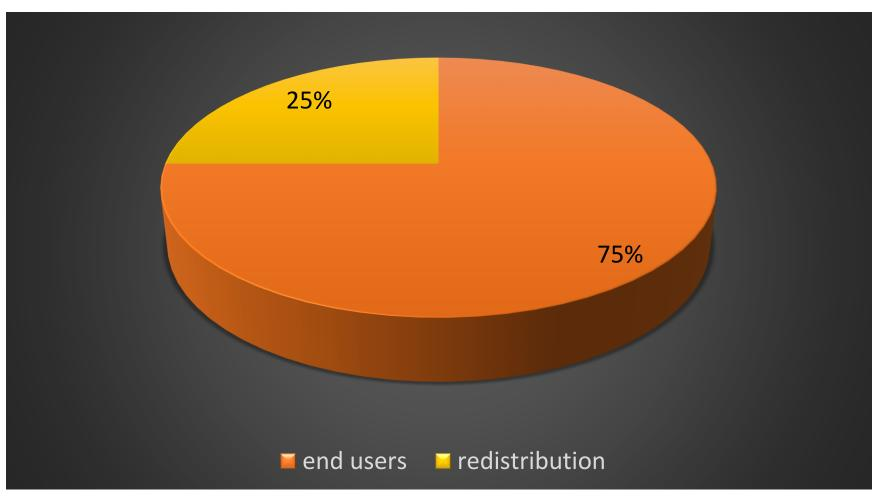
Distribution of revenues



(Tzanetakis 2018)



Retail or redistribution?



(Aldridge & Décary-Hétu 2016; Demant et al. 2016; Tzanetakis 2018)